Network Analysis Methods 2 Network Science

Multilayer Social Networks
Basics and Degree-based Measures
2023/2024

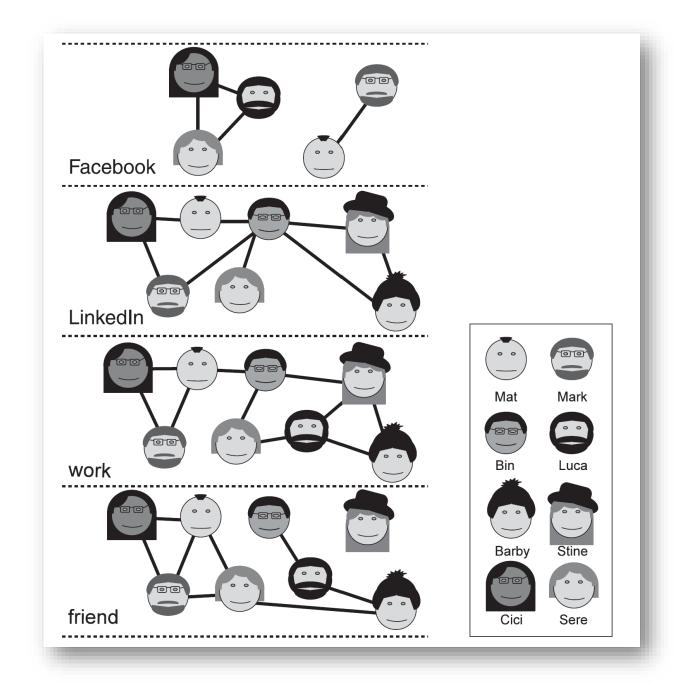
References

- Dickison, M. E., Magnani, M., Rossi, L. (2016). *Multilayer social networks*. Cambridge University Press. http://multilayer.it.uu.se.
- Bianconi, G. (2018). *Multilayer networks: structure and function*. Oxford university press. https://www.maths.nottingham.ac.uk/plp/pmzsc/tnetworks/Threshold_GBIANCONI.pdf
- Porter, M-A. (2014) Multilayer Networks (tutorial). http://www.slideshare.net/masonporter/multilayer-tutorialnetsci2014slightlyupdated.
- Kivelä, M., Arenas, A., Barthelemy, M., Gleeson, J. P., Moreno, Y., Porter, M. A. (2014). *Multilayer networks*. Journal of complex networks, 2(3), 203-271. http://people.maths.ox.ac.uk/porterm/papers/multilayer-review-published.pdf.

Problem...

- Dealing with multiple social network is part of our daily experience...
 - We live in many networks...
- We continuously juggle our networks...
- We bridge them to move valuable information from one network to another...

Example



Definition (1/2)

- Multilayer Network: Given a set of actors A and a set of layers L, a multilayer network is define as a quadruple M = (A, L, V, E) where (V, E) is a graph and $V \subseteq A \times L$.
- Actor: An entity that can have relationships with other actors.
- **Layer:** The same actor can be represented in different layers, where each layer represents a type of actors or a type of edge between actors.

Definition (2/2)

- Node: A specific actor on a specific layer.
- Edge: A relationship between two nodes.
- Multilayer Network: A social network represented as a set of layers, where nodes in different layers refer to a global set of actors and edges can also connect nodes in the same or different layers.
- **Single-layer Network:** A social network represented as a network with only one layer.

Tasks

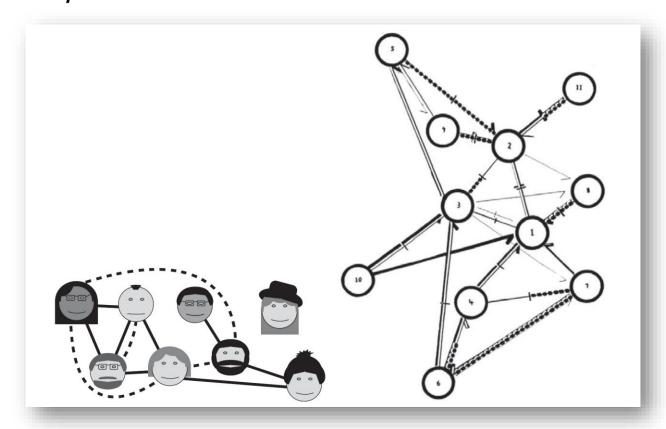
- Models and measures
 - Actor measures
 - Layer measures
- Mining multilayers networks
 - Visualizing multilayer networks
 - Community detection
 - Edge patterns
- Dynamical processes
 - Formation of multilayer networks
 - Information and behavior diffusion

Related Models

- Multiplex networks
- Multimode and multilevel networks
- Heterogeneous information networks
- Networks of networks
- Temporal networks
- Exponential random graph models

Multiplex Networks

• A common set of actors is connected through multiple types of edges. These different kinds of relational ties are typically known as *multiplex ties* in the SNA literature.

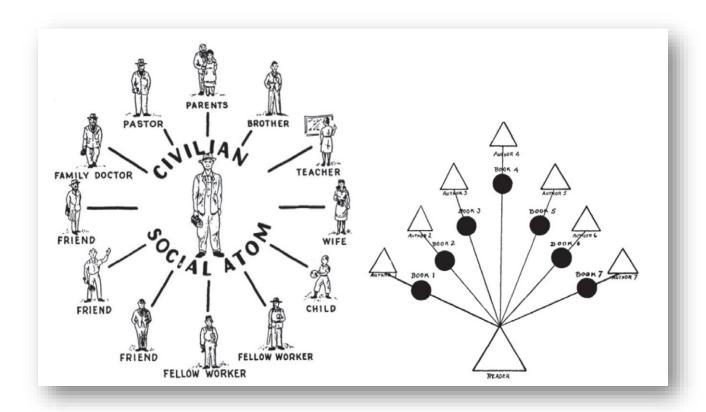


Representing Multiplex Social Networks

	Cici	Mat	Mark	Sere	Bin	Luca	Stine	Baby
Cici	$\int 0$	1	1	0	0	0	0	0
Mat	1	0	1	1	0	0	0	0
Mark	1	1	0	1	0	0	0	0
Sere	0	1	1	0	0	0	0	1
Bin	0	0	0	0	0	1	0	0
Luca	0	0	0	0	1	0	0	1
Stine	0	0	0	0	0	0	0	0
Baby	0	0	0	1	0	1	0	0 /
	Cici	Mat	Mark	Sere	Bin	Luca	Stine	Baby
Cici	\int_{0}^{∞}	0	0	1	0	1	0	0
Mat	0	0	1	0	0	0	0	0
Mark	0	1	0	0	0	0	0	0
Carra			_	_				
Sere	1	0	0	0	0	1	0	0
Sere Bin	$\begin{vmatrix} 1 \\ 0 \end{vmatrix}$	$0 \\ 0$	$0 \\ 0$	$0 \\ 0$	$0 \\ 0$	1 0	$0 \\ 0$	$\begin{bmatrix} 0 \\ 0 \end{bmatrix}$
		Ü	Ü	Ü				
Bin	0	0	0	0	0	0	0	0

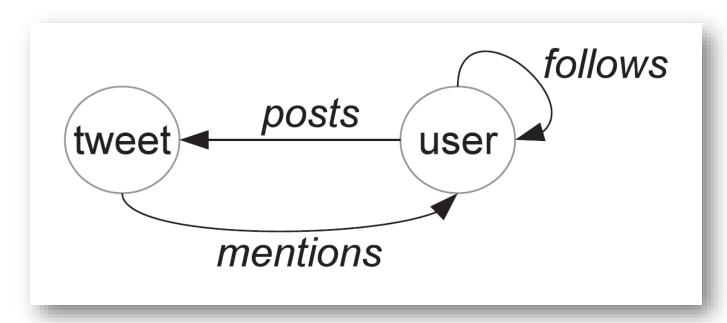
Multimode and Multilevel Networks

• Multiple types of actors inside the same network. A network where two types of actors can be identified is a two-mode (also called bipartite, or in some cases *affiliation*) network, where there are two types of nodes and edges connect pairs of nodes of different types.



Heterogeneous Information Networks

- Graph-based model allowing different types of nodes and edges (data mining purpose). This schema can be used to formulate patterns.
- For example, the pattern *user1 user2 tweet* indicates a user following another user who posted a tweet. These patterns can be used to express information extraction queries, for example, retrieve all the followers of users who posted a specific tweet.



Other Models

- Multilayer(ed) Models
- Network of Networks
- Temporal Networks
- Exponential Random Graph Models
- The common aspects of all these models are as follows:
 - the fact that actors are organized into different layers and
 - the fact that nodes in different layers can correspond to the same actor.

Temporal Networks

- Time is a kind of continuous attribute, making it quite distinct from discrete layers even if some methods for temporal networks are defined on discretized versions of the data.
- As different points in time can be considered as different layers, in theory a social network observed at different times can be analyzed using multilayer methods.

Measuring (four approaches)

- Flattening
 - Projection to non-layered network
- Single layer SNA
 - Layers analyzed separately
- Intralayer = interlayer
 - Cross-layers
- Intralayer ⇔ interlayer
 - Common usage

Flattening and Projection

- A *Basic (Unweighted) Flattening* process consists in a layer with one node for each actor and an edge between two nodes if an edge among two nodes corresponding to those actors exists somewhere in the multilayer network.
- A Weighted Flattening process consists in adding a weight to each edge proportional to the number of edges between the actors corresponding to those nodes.

Degree Based Measures

• **Degree Centrality:** Let $a \in A$ be an actor an $L \subseteq L$ a set of layers and M = (A, L, V, E) a multilayer network. The degree centrality of a on L is defined as

$$degree(a, L) = |\{\{(a, l), (a', l')\} \in E \text{ s.t. } l, l' \in L\}|.$$

• **Degree deviation** is defined as the standard deviation of degrees of *a* over the layers.

$$\sqrt{\frac{\sum_{l \in L} \left(\operatorname{degree}(a, \{l\}) - \frac{\operatorname{degree}(a, L)}{|L|} \right)^2}{|L|}}$$

Neighborhood Based Measures

• **Neighbors:** Let $a \in A$ be an actor an $L \subseteq L$ a set of layers and M = (A, L, V, E) a multilayer network. The neighbors of a on layers L are defined as

$$neighbors(a, L) = \{a' \in A | \{(a, l), (a', l')\} \in E \text{ and } l, l' \in L\}$$

• **Neighborhood Centrality:** The neighborhood of *a* on layers *L* is defined as

$$neighborhood(a, L) = |neighbors(a, L)|$$

• **Connective Redundancy:** The connective redundancy of *a* on layers *L* is defined as

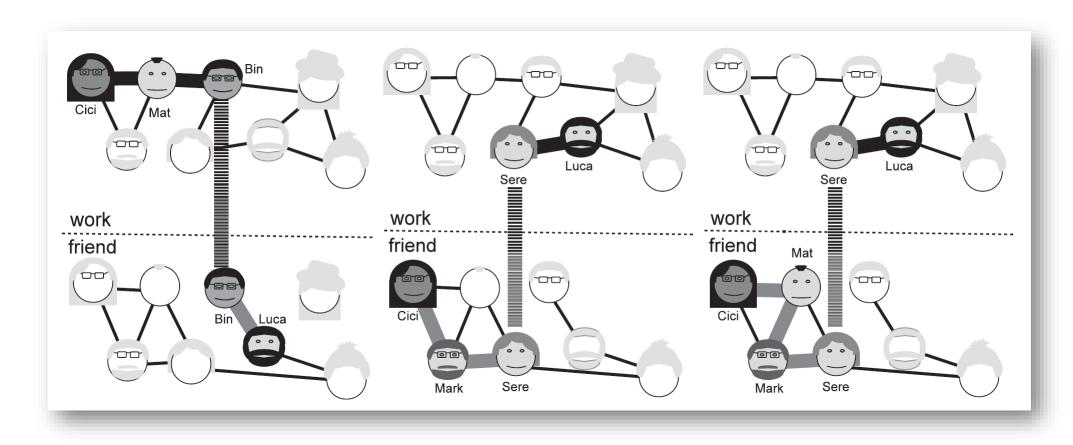
$$connective\ redundancy(a, L) = 1 - \frac{neighborhood(a, L)}{degree(a, L)}$$

• **Exclusive Neighborhood:** The exclusive neighborhood of *a* on layers *L* is defined as

$$xneighborhood(a, L) = |neighbors(a, L) \setminus neighbors(a, L \setminus L)|$$

Distance Based Measures

• A more general concept of *Multilayer Distance* that makes a difference between edges on different layers.



Seminar Assignment

• Select one multi-layer network from the source below and compute all the measures given in the presentation for each network actor/node.

- http://multilayer.it.uu.se/datasets.html
- https://manliodedomenico.com/data.php

References

- Dickison, M. E., Magnani, M., Rossi, L. (2016). *Multilayer social networks*. Cambridge University Press. http://multilayer.it.uu.se.
- Porter, M-A. (2014) *Multilayer Networks* (tutorial). http://www.slideshare.net/masonporter/multilayer-tutorialnetsci2014slightlyupdated.
- Kivelä, M., Arenas, A., Barthelemy, M., Gleeson, J. P., Moreno, Y., Porter, M. A. (2014). *Multilayer networks*. Journal of complex networks, 2(3), 203-271. http://people.maths.ox.ac.uk/porterm/papers/multilayer-review-published.pdf.